

SPARK INSPIRATION. IGNITE POTENTIAL.







PORT COVINGTON AREA OF SPECIAL SIGN CONTROL

REVIEW PANEL

JUNE 29, 2017

PRESENTATION TO THE URBAN DESIGN & ARCHITECTURE



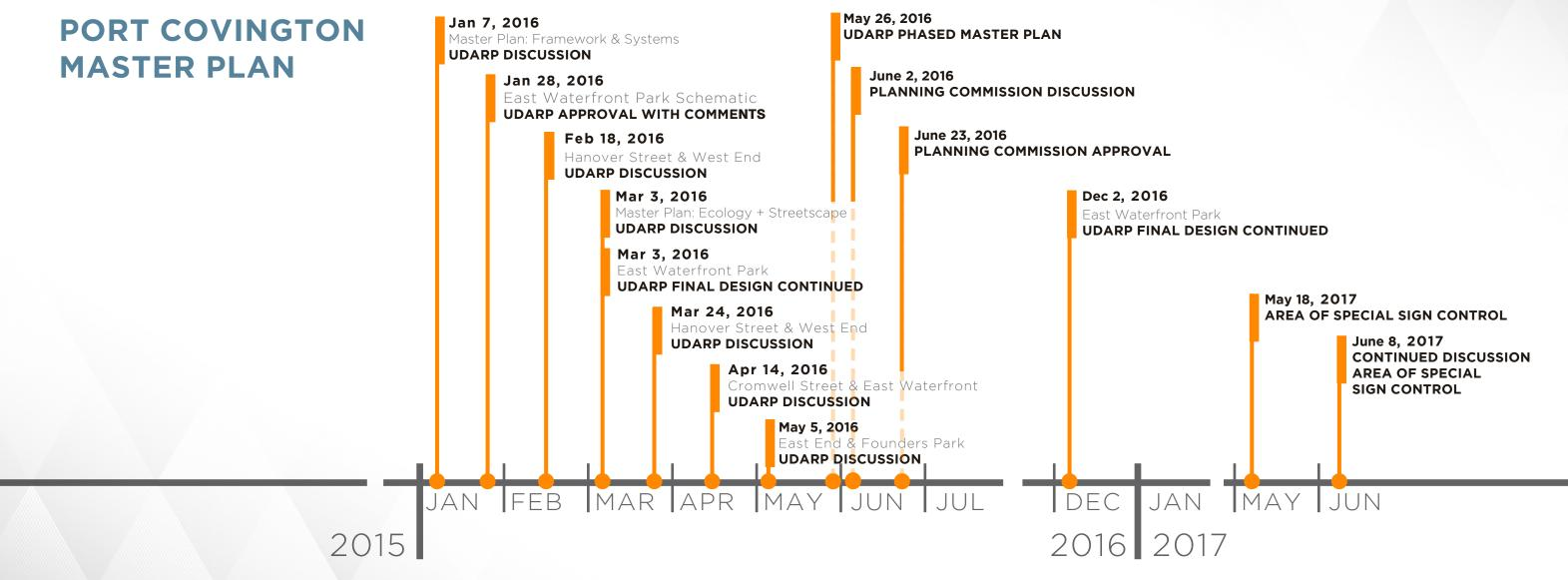


PRIOR ACTIONS

Caroline Paff SAGAMORE DEVELOPMENT COMPANY Vice President



PRIOR ACTIONS





UDARP COMMENTS

1. DESCRIBE EACH DISTRICT IN THE SIGN PLAN. CONSOLIDATE DISTRICTS WHEN POSSIBLE AND CREATE COHESIVE EXPERIENCES. MORE CLEARLY DEFINE THE GATEWAYS.

2. SIMPLIFY AND BETTER ORGANIZE THE MATRICES. USE STORIES RATHER THAN HEIGHTS IN THE VERTICAL ZONES. ILLUSTRATE SIGN EXAMPLE TYPES ON STREET ELEVATION STUDIES.

3. DEVELOP A POLICY FOR ILLUMINATION OF DESIGN INTEGRATED GRAPHICS.





COMPREHENSIVE SIGN PLAN

Ronnie Younts YOUNTS DESIGN INC. Principal






OVERVIEW

RESPONSE TO COMMENT #1 DISTRICT MAP

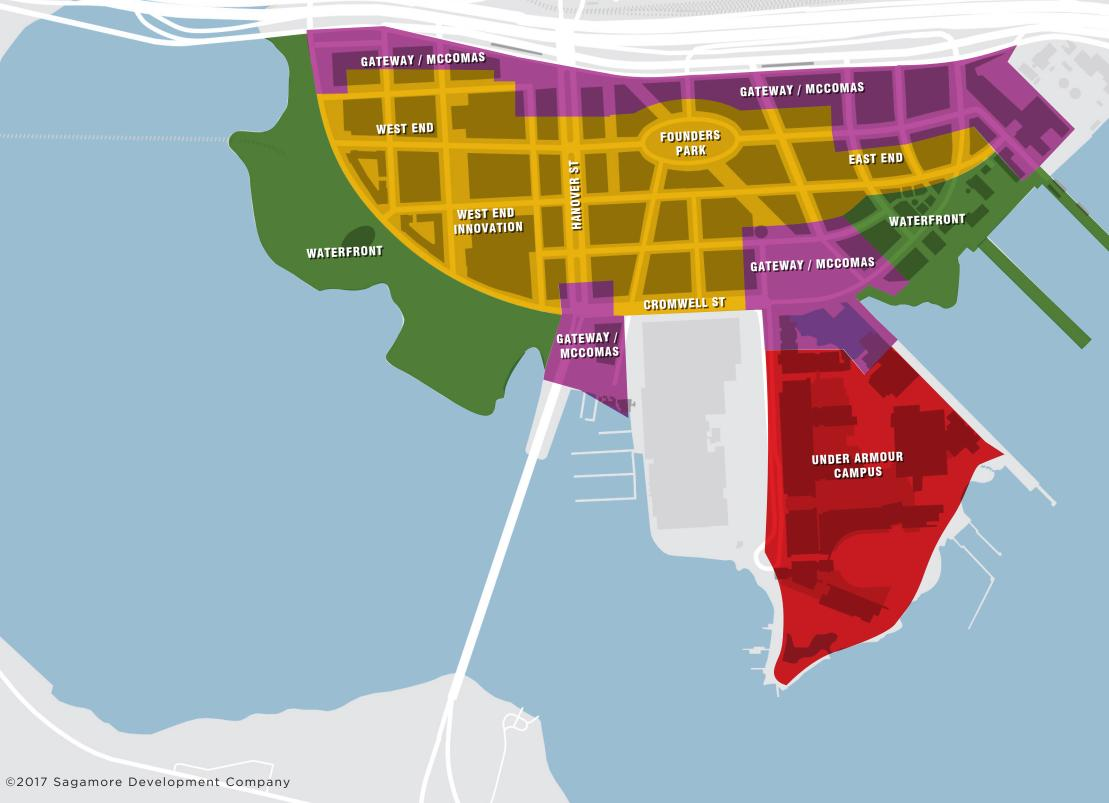
RESPONSE TO COMMENT #2 VERTICAL ZONE DIAGRAM DISTRICT MATRICES ELEVATION STUDIES

RESPONSE TO COMMENT #3 DIG CRITERIA MATRICES

©2017 Sagamore Development Company



SIGNAGE DISTRICTS






SIGNAGE DISTRICTS

- Interior
- Waterfront
- Under Armour Campus
- Gateway / McComas









INTERIOR

		DISTRICT	DESCRIPTION	FREESTANDII PROJECT IDEN		WAYFINDING	SMALL INFORM	ATIONAL DISPLAYS	LARGE INFORMATIONA	L DISPLAYS	GRO	DUND PLANE SIGNAGE:	EDUCATIONA	L /INTERPRETIVE
		DIS	Sign Code:	P1		P2		P3	P4			P5		P6
	5		Density Maximum:	One (1) per each side of	the building.	No Limit	N	o Limit	One (1) per blo	ck		No Limit		x
1	OJEC	£	Max. Area Per Sign:	100 Sq. Ft. Ma	ix.	15 Sq. Ft. Max.	25 So	q. Ft. Max.	120 Sq. Ft. Max	к.		3 Sq. Ft. Max.		x
U U	PRO	RIOI	Location Notes:	10' setback from	street	Located at intersections & midblock	Located	on Sidewalks	Located at primary inte	ersections	L	ocated at intersections		X
A		INTERIO	Illumination:	Internal		None	Ir	iternal	Internal			None		х
US S		=	Signage Zone:	Zone A		Zone A	Z	one A	Zone A			Zone A		X
SIC			Max. Height:	20'		20'		8'	20'			N/A		х
.H9		DISTRICT	DESCRIPTION	BUILDING ID	BUILDING ID MARQUEE	TENANT ID	BUILDING ENTRANCE ID	PARKING ENTRANCE ID & PARKING BLADE ID	TENANT WINDOW GRAPHICS	LEASING BA	NNER	CONSTRUCTION BARRICADE GRAPHICS	PAINTED MURAL	WATER TAXI IDENTITY / KIOSK
2		DIST	Sign Code:	1	12	13	T4	15	10	17		18	T9	10
≻	╘		Density Maximum:	Two (2) per each side of the building.	One (1) per each stre frontage of building	eet g Two (2) per storefront	One (1) per building entrance	Two (2) per parking entrance	One (1) per storefront	One (1) per stree	et frontage	Spans length of each street frontage	One (1) per building	х
	ENAN.	œ	Max. Area Per Sign:	350 Sq. Ft. Max. per Sign	150 Sq. Ft. Max. per S	ign 50 Sq. Ft. Max. Total	10 Sq. Ft. Max. per Sign	25 Sq. Ft. Max. per Sign	50 Sq. Ft. Max.	150 Sq. Ft. Max.	. per Sign	No Limit	1000 Sq. Ft. Max. per Sign	x
	₩	RIOI	Location Notes:	Located within 10' of top of building	Minimum 20' off grou	und Minimum 8' off ground	Minimum 10' off ground	Minimum 10' off ground	Located on storefront windows.	Minimum 30' abo	ove ground	From ground to top of barricade	Located any-where on tenant building	X
		NTERIOR	Illumination:	Internal	Internal	Internal or External	Internal or External	Internal	None	None		None	None	X
		=	Signage Zone:	Zones A, B, & C	Zone A	Zone A	Zone A	Zone A	Zone A	Zones A a	& В	Zone A	Zone A	X
			Max. Height:	Below Parapet	40'	20'	15'	20'	12'	60'		15'	40'	X

CT CS		DESIGN INTEGRATED	ICONIC	EVENT SPACE	ROOFTOP SIGNAGE (Only one ro	ooftop sign allowed per building)	DESIGN INTEGRATED	BUILDING FACADE DESIGN	GATEWAY MARKER WITH	OFF PREMISES	DESIGN INTEGRATED
RAPHICS	DESCRIPTION	GRAPHICS (BUILDING MOUNTED)		DESIGN INTEGRATED GRAPHICS	BUILDING IDENTITY SIGNAGE	LED DESIGN INTEGRATED GRAPHIC	GRAPHICS (FREESTANDING)	INTEGRATED	DESIGN INTEGRATED GRAPHICS	ADVERTISING	GRAPHICS SIGNAGE SET (BUILDING MOUNTED)
DIS	Sign Code:	D1	D2	D3	D4	D5	D6	D7	D8	D9	D10
	Density Maximum:	One (1) per facade	One (1) per building	One (1) per event space	Х	Х	х	×	Х	Х	Eight (8) per district
ATE	Max. Area Per Sign:	800 Sq. Ft. Max.	500 Sq. Ft.	800 Sq. Ft.	Х	Х	х	×	х	Х	3 @ 1200 Sq. Ft. Max. 5 @ 15,000 Sq. Ft. Max
EGRA'	Location Notes:	Graphic can wrap building corner	Above parapet	Located in park space	Х	Х	х	х	х	Х	On 4 contiguous blocks of non-residential
INTE	Illumination	Internal	Internal or External	Internal	Х	х	х	×	Х	х	Internal
	Signage Zone:	Zone A	Zone A	Zone A	Х	х	х	Х	х	Х	Zone A
DESIGN	Max. Height:	30'	20'	20'	Х	Х	х	х	х	х	40'
õ	Operating Limitations	Х	Х	X	Х	Х	Х	х	Х	Х	Off by 10pm where facing residential



WATERFRONT

		TRICT	DESCRIPTION	FREESTANDII PROJECT IDEN		WAYFINDING	SMALL INFORM	ATIONAL DISPLAYS	LARGE INFORMATION	AL DISPLAYS	GROUND PLANE SIGNAGE:	EDUCATION	AL /INTERPRETIVE
		DIST	Sign Code:	P1		P2		P3	P4		P5		P6
	5		Density Maximum:	One (1) per each entrance	e into District	No Limit	N	o Limit	One (1) per blo	ock	No Limit		x
	PROJEC.	ONT	Max. Area Per Sign:	100 Sq. Ft. Ma	ах.	15 Sq. Ft. Max.	25 Sc	q. Ft. Max.	120 Sq. Ft. Ma	ax.	3 Sq. Ft. Max.		x
5	PR	ERFRO	Location Notes:	10' setback from	street Locat	ted at intersections & midbloc	k Located	on Sidewalks	Located at primary in	tersections	Located on pedestrian streets		x
V		TER	Illumination:	Internal		None	In	iternal	Internal		None		х
N S		WATI	Signage Zone:	Zone A		Zone A	Z	one A	Zone A		Zone A		x
SIC			Max. Height:	15'		20'		8'	20'		N/A		х
IGHT		DISTRICT	DESCRIPTION	BUILDING ID	BUILDING ID MARQUEE	TENANT ID	BUILDING ENTRANCE ID	PARKING ENTRANCE ID & PARKING BLADE ID	TENANT WINDOW GRAPHICS	LEASING BAN	INER CONSTRUCTION BARRICADE GRAPHICS	PAINTED MURAL	WATER TAXI IDENTITY / KIOSK
ת		DIS	Sign Code:	1	12	13	14	15	T6	17	18	T9	10
≻	Ŀ		Density Maximum:	Two (2) per each side of the building.	One (1) per each street frontage of building	Two (2) per storefront	One (1) per building entrance	Two (2) per parking entrance	One (1) per storefront	One (1) per street	frontage Spans length of each stree frontage	t One (1) per building	Two (2) per Water Taxi Landing
	TENANT	ONT	Max. Area Per Sign:	350 Sq. Ft. Max. per Sign	150 Sq. Ft. Max. per Sign	50 Sq. Ft. Max. Total	10 Sq. Ft. Max. per Sign	25 Sq. Ft. Max. per Sign	50 Sq. Ft. Max.	150 Sq. Ft. Max. p	er Sign No Limit	1000 Sq. Ft. Max. per Sign	150 Sq. Ft. Max. per Sign
	H	e c	Location Notes:	Located within 10' of top of building	Minimum 20' above ground	Minimum 8' above ground	Minimum 10' above ground	Minimum 10' above ground	Located on storefront windows.	Minimum 30' abov	e ground From ground to top of barricade	Located any-where on tenant building	Located at Taxi Landing
		NATERF	Illumination:	Internal	Internal	Internal or External	Internal or External	Internal	None	None	None	None	Internal
		WA	Signage Zone:	Zones A & B	Zone A	Zone A	Zone A	Zone A	Zone A	Zones A &	3 Zone A	Zone A	Zone A
			Max. Height:	Below Parapet	40'	20'	15'	20'	12'	60'	15'	40'	20'

ICS	СТ		DESIGN INTEGRATED		EVENT SPACE	ROOFTOP SIGNAGE (Only one ro	oftop sign allowed per building)	DESIGN INTEGRATED	BUILDING FACADE DESIGN	GATEWAY MARKER WITH	OFF PREMISES	DESIGN INTEGRATED
H	STRI	DESCRIPTION	GRAPHICS (BUILDING MOUNTED)		DESIGN INTEGRATED GRAPHICS	BUILDING IDENTITY SIGNAGE	LED DESIGN INTEGRATED GRAPHIC	GRAPHICS (FREESTANDING)	INTEGRATED	DESIGN INTEGRATED GRAPHICS	ADVERTISING	GRAPHICS SIGNAGE SET (BUILDING MOUNTED)
GRA	Dia	Sign Code:	D1	D2	D3	D4	D5	D6	D7	D8	D9	DIO
<u><u></u></u>		Density Maximum:	One (1) per facade	One (1) per building	One (1) per event space	One per building	Х	×	х	х	×	×
RAT	L	Max. Area Per Sign:	1300 Sq. Ft. Max.	500 Sq. Ft.	800 Sq. Ft.	500 Sq. Ft.	Х	х	х	Х	Х	х
TEG	FRO	Location Notes:	Graphic can wrap building corner	Mounted above parapet	Located in open areas	Mounted above parapet	Х	х	х	Х	Х	X
Z	TER	Illumination:	Internal	Internal or External	Internal	Internal	Х	х	х	Х	Х	х
SIG	IAW	Signage Zone:	Zone A	Zone A	Zone A	Zone B	х	х	х	х	Х	x
DE		Max. Height:	30'	20'	20'	200'	Х	х	Х	X	Х	×



UNDER ARMOUR CAMPUS

		STRICT	DESCRIPTION	FREESTANDIN PROJECT IDEN	-	WAYFINDING	SMALL INFORM	ATIONAL DISPLAYS	LARGE INFORMATIONA	AL DISPLAYS GR	OUND PLANE SIGNAGE:	EDUCATION	AL /INTERPRETIVE
		DIS	Sign Code:	P1		P2		P3	P4		P5		P6
	15	~	Density Maximum:	One (1) per each entrance	e into District	No Limit	Nc	Limit	One (1) per blo	ck	No Limit	Ν	lo Limit
ш	PROJECT	no.	Max. Area Per Sign:	100 Sq. Ft. Ma	х.	15 Sq. Ft. Max.	25 Sq	. Ft. Max.	120 Sq. Ft. Ma	х.	3 Sq. Ft. Max.	3 Si	q. Ft. Max.
5	Н Å	r ARMOUR MPUS	Location Notes:	5' setback from s	street Loca	ted at intersections & midbloc	k Located	on Sidewalks	Located at primary inte	ersections	Located at intersections	Located at p	arks and waterfront
V		ER A CAM	Illumination:	Internal		None	In	ternal	Internal		None		None
N		QN C	Signage Zone:	Zone A		Zone A	Ze	one A	Zone A		Zone A	:	Zone A
SIC		⊃	Max. Height:	20'		20'		8'	20'		N/A		3' 6"
GHT		DISTRICT	DESCRIPTION	BUILDING ID	BUILDING ID MARQUEE	TENANT ID	BUILDING ENTRANCE ID	PARKING ENTRANCE ID & PARKING BLADE ID	TENANT WINDOW GRAPHICS	LEASING BANNER	CONSTRUCTION BARRICADE GRAPHICS	PAINTED MURAL	WATER TAXI IDENTITY / KIOSK
		DIS	Sign Code:	1	12	T 3	T4	15	T6	17	8	T9	10
≻	⊨ [~	Density Maximum:	Two (2) per each side of the building.	One (1) per each street frontage of building	Two (2) per storefront	One (1) per building entrance	Two (2) per parking entrance	One (1) per storefront	One (1) per street frontage	Spans length of each street frontage	One (1) per building	х
	TENANT	OUR	Max. Area Per Sign:	350 Sq. Ft. Max. per Sign	150 Sq. Ft. Max. per Sign	50 Sq. Ft. Max. Total	10 Sq. Ft. Max. per Sign	25 Sq. Ft. Max. per Sign	50 Sq. Ft. Max.	150 Sq. Ft. Max. per Sign	No Limit	5 000 Sq. Ft. Max. per Sign	х
		RARMOUR MPUS	Location Notes:	Located within 10' of top of building	Minimum 20' above ground	Minimum 8' above ground	Minimum 10' above ground	Minimum 10' off ground	Located on storefront windows.	Minimum 30' above ground	From ground to top of barricade	Located any-where on tenant building	х
		ER A CAM	Illumination:	Internal	Internal	External	Internal	Internal	None	None	None	None	x
		Q N	Signage Zone:	Zones A, B, & C	Zones A & B	Zone A	Zone A	Zone A	Zone A	Zones A & B	Zone A	Zone A & B	x
		D	Max. Height:	Below Parapet	60'	20'	15'	20'	12'	60'	15'	60'	×

CT CS		DESIGN INTEGRATED		EVENT SPACE	ROOFTOP SIGNAGE (Only one ro	ooftop sign allowed per building)	DESIGN INTEGRATED	BUILDING FACADE DESIGN	GATEWAY MARKER WITH	OFF PREMISES	DESIGN INTEGRATED
RAPHICS	DESCRIPTION	GRAPHICS (BUILDING MOUNTED)	LOGO SIGNAGE	DESIGN INTEGRATED GRAPHICS	BUILDING IDENTITY SIGNAGE	LED DESIGN INTEGRATED GRAPHIC	GRAPHICS (FREESTANDING)	INTEGRATED	DESIGN INTEGRATED GRAPHICS	ADVERTISING	GRAPHICS SIGNAGE SET (BUILDING MOUNTED)
GRA	Sign Code:	D1	D2	D3	D4	D5	D6	D7	D8	D9	DIO
ED 6	Density Maximum:	One (1) per facade	One (1) per building	One (1) per event space	One per building	One (1) building per district	Four (4) per district	One (1) per district	One (1) per each vehicular entrance into district	Х	×
EGRAT RMOUF VUS	Max. Area Per Sign:	3,500 sq. Ft. Max	500 Sq. Ft.	800 Sq. Ft.	2500 Sq. Ft.	2500 Sq. Ft.	600 Sq. Ft. Max.	15,000 Sq. Ft. Max.	500 Sq. Ft. Max.	х	Х
	Location Notes:	Graphic can wrap building corner	Mounted above parapet	Located in open areas	Mounted above parapet	Mounted above parapet	Located mid-block	Below parapet	None	Х	×
ER A CAMI	Illumination:	Internal	Internal or External	Internal	Internal	Internal	Internal	Internal	Internal	Х	х
DESIGN UNDEI C/	Signage Zone:	Zone A & B	Zones A & B	Zone A	Zone B	Zones B & C	Zones A & B	Zones A, B & C	Zone A	х	X
DE	Max. Height:	100'	60' / 10% [of facade in that Zone on the building]	20'	Above parapet / 10% [of façade in that Zone on the building]	Above parapet / 10% [of façade in that Zone on the building]	50'	No Limit	30' / N/A	Х	Х



GATEWAY / MCCOMAS

		твіст	DESCRIPTION	FREESTANDIN PROJECT IDEN		WAYFINDING	SMALL INFORM	ATIONAL DISPLAYS	LARGE INFORMATION	AL DISPLAYS	GR	DUND PLANE SIGNAGE:	EDUCATIONA	L /INTERPRETIVE
		DIS ⁻	Sign Code:	P1		P2		P3	P4			P5		P6
	5		Density Maximum:	One (1) per each entrance	e into District	No Limit	N	o Limit	One (1) per blo	ock		x	N	o Limit
ш	PROJECT	l s	Max. Area Per Sign:	100 Sq. Ft. Ma	х.	15 Sq. Ft. Max.	25 Sc	ą. Ft. Max.	120 Sq. Ft. Ma	x.		Х	3 Sq	ı. Ft. Max.
5	P	GATEWAY MCCOMA	Location Notes:	10' setback from s	street Loca	ted at intersections & midblocl	C Located	on Sidewalks	Located at primary int	ersections		х	Located at pa	irks and waterfront
A			Illumination:	Internal		None	In	iternal	Internal			Х		None
N		βĘ	Signage Zone:	Zone A		Zone A	Z	one A	Zone A			х	Z	Zone A
SIC			Max. Height:	20'		20'		8'	20'			х		3' 6"
IGHT		DISTRICT	DESCRIPTION	BUILDING ID	BUILDING ID MARQUEE	TENANT ID	BUILDING ENTRANCE ID	PARKING ENTRANCE ID & PARKING BLADE ID	TENANT WINDOW GRAPHICS		ANNER	CONSTRUCTION BARRICADE GRAPHICS	PAINTED MURAL	WATER TAXI IDENTITY / KIOSK
		DIS	Sign Code:	1	12	13	T4	15	T6	17		T 8	T 9	T10
B	Ŀ		Density Maximum:	Two (2) per each side of the building.	One (1) per each street frontage of building	Two (2) per storefront	One (1) per building entrance	Two (2) per parking entrance	One (1) per storefront	One (1) per stree	et frontage	Spans length of each street frontage	One (1) per building	х
	TENANT	l s	Max. Area Per Sign:	350 Sq. Ft. Max. per Sign	300 Sq. Ft. Max. per Sign	75 Sq. Ft. Max. Total	15 Sq. Ft. Max. per Sign	40 Sq. Ft. Max. per Sign	200 Sq. Ft. Max.	150 Sq. Ft. Max	. per Sign	No Limit	5 000 Sq. Ft. Max. per Sign	х
	₩	WAY OMA	Location Notes:	Located within 10' of top of building	Minimum 20' off ground	Minimum 8' off ground	Minimum 10' off ground	Minimum 10' off ground	Located on storefront windows.	Minimum 30' abo	ove ground	From ground to top of barricade	Located any-where on tenant building	х
		GATE/ MCC(Illumination:	Internal	Internal	Internal	Internal	Internal	None	None		None	None	х
		θ×	Signage Zone:	Zones A, B, & C	Zones A & B	Zone A	Zone A	Zone A	Zone A	Zones A	& B	Zone A	Zone A & B	×
			Max. Height:	Below Parapet	60'	20'	15'	20'	12'	60'		15'	60'	×

S	ст		DESIGN INTEGRATED	ICONIC	EVENT SPACE	ROOFTOP SIGNAGE (Only one ro	ooftop sign allowed per building)	DESIGN INTEGRATED	BUILDING FACADE DESIGN	GATEWAY MARKER WITH	OFF PREMISES	DESIGN INTEGRATED
GRAPHICS	STRIC	DESCRIPTION	GRAPHICS (BUILDING MOUNTED)	LOGO SIGNAGE	DESIGN INTEGRATED GRAPHICS	BUILDING IDENTITY SIGNAGE	LED DESIGN INTEGRATED GRAPHIC	GRAPHICS (FREESTANDING)	INTEGRATED GRAPHICS	DESIGN INTEGRATED GRAPHICS	ADVERTISING	GRAPHICS SIGNAGE SET (BUILDING MOUNTED)
GRA	Dia	Sign Code:	D1	D2	D3	D4	D5	D6	D7	D8	D9	D10
ATED (Density Maximum:	One (1) per facade Two (2) max. per tower	One (1) per building	One (1) per event space	One per building	One (1) building per district	Four (4) per district	Two (2) per block Max. 5 per district	One (1) per district vehicle entrance.	Eight (8) per district	х
RAT	S	Max. Area Per Sign:	4800 Sq. Ft. Max.	500 Sq. Ft.	800 Sq. Ft.	1500 Sq. Ft.	1500 Sq. Ft.	1200 Sq. Ft. Max.	15,000 Sq. Ft. Max.	500 Sq. Ft. Max.	800 Sq. Ft. Max.	х
TEGR	WAY OMA	Location Notes:	Graphic can wrap building corner	Can be mounted above parapet	Located in park space	Mounted above parapet	Above Parapet on all 4 sides of building	Located mid-block	Below Parapet	Located at gateway entrance	Graphic can wrap building corner	X
IN I	ATE/ 1CCC	Illumination:	Internal	Internal or External	Internal	Internal	Internal	Internal	Internal	Internal	Internal	х
DESIGN	ΞΣ	Signage Zone:	Zones A & B	Zones A & B	Zone A	Zone B	Zones B & C	Zones A & B	Zones A, B & C	Zone A	Zones A & B	х
DE	-	Max. Height:	150'	60'	20'	No Limit	No Limit	50'	No Limit	30'	50'	×



DESIGN INTEGRATED GRAPHICS (DIG'S) TO BE SUBMITTED TO A DESIGN REVIEW PANEL

DISTRICT	SIGN ZONE	MAXIMUM PERMITTED SIGN AREA	VARIABLE ME	SSAGE SIGNS	ANIMATION AND BRIGHTNESS
DISTRICT	SIGN ZONE	(SHOWN AS A % OF FACADE)	ALLOWED / NOT ALLOWED	DURATION OF MESSAGE	ANIMATION AND BRIGHTNESS
	ZONE A:	10%	ALLOWED	Minimum 10 secs	Controlled animation and brightness in accordance with safety standards
INTERIOR	ZONE B:	20%	ALLOWED	Minimum 10 secs	Controlled animation and brightness in accordance with safety standards
	ZONE C:	x	X	X	х
	ZONE A:	10%	ALLOWED	Minimum 10 secs	Controlled animation and brightness in accordance with safety standards
WATERFRONT	ZONE B:	20%	ALLOWED	Minimum 10 secs	Controlled animation and brightness in accordance with safety standards
	ZONE C:	x	x	x	x
	ZONE A:	No Limit	ALLOWED	Minimum 10 secs	Controlled animation and brightness in accordance with safety standards
UNDER ARMOUR CAMPUS	ZONE B:	No Limit	ALLOWED	Minimum 10 secs	Controlled animation and brightness in accordance with safety standards
	ZONE C:	No Limit	ALLOWED	Minimum 10 secs	Controlled animation and brightness in accordance with safety standards
	ZONE A:	20%	ALLOWED	Minimum 10 secs	Controlled animation and brightness in accordance with safety standards
GATEWAY / MCCOMAS	ZONE B:	40%	ALLOWED	Minimum 10 secs	Controlled animation and brightness in accordance with safety standards
	ZONE C:	No Limit	ALLOWED	Minimum 10 secs	Controlled animation and brightness in accordance with safety standards

DESIGN INTEGRATED GRAPHICS SIGN CRITERIA



DESIGN INTEGRATED GRAPHICS ILLUMINATION HOURS

СТ		DESIGN INTEGRATED	ICONIC	EVENT SPACE	ROOFTOP SIGNAGE (Only one ro	oftop sign allowed per building)	DESIGN INTEGRATED	BUILDING FACADE DESIGN	GATEWAY MARKER WITH	OFF PREMISES	INTERIOR DESIGN INTEGRATED
DISTRICT	DESCRIPTION	GRAPHICS (BUILDING MOUNTED)	LOGO SIGNAGE	DESIGN INTEGRATED GRAPHICS	BUILDING IDENTITY SIGNAGE	LED DESIGN INTEGRATED GRAPHIC	GRAPHICS (FREESTANDING)	INTEGRATED GRAPHICS	DESIGN INTEGRATED GRAPHICS	ADVERTISING	GRAPHICS (BUILDING MOUNTED)
D	Sign Code:		D2	D3	D4	D5	D6	D7		D9	D10
æ	ZONE A:	16 hrs	16 hrs	16 hrs	х	X	Х	Х	Х	Х	16 hrs
INTERIOR	ZONE B:	16 hrs	16 hrs	16 hrs	×	Х	х	х	х	Х	16 hrs
Z	ZONE C:	х	Х	х	×	×	×	×	х	х	х
ONT	ZONE A:	16 hrs	16 hrs	16 hrs	16 hrs	16 hrs	x	×	х	х	х
WATERFRONT	ZONE B:	16 hrs	16 hrs	16 hrs	16 hrs	16 hrs	x	×	x	х	x
WAT	ZONE C:	х	Х	х	×	X	х	Х	х	Х	х
lour s	ZONE A:	24 hrs	24 hrs	24 hrs	24 hrs	24 hrs	24 hrs	24 hrs	24 hrs	Х	х
UNDER ARMOUR CAMPUS	ZONE B:	24 hrs	24 hrs	24 hrs	24 hrs	24 hrs	24 hrs	24 hrs	24 hrs	х	х
UNDE	ZONE C:	24 hrs	24 hrs	24 hrs	24 hrs	24 hrs	24 hrs	24 hrs	24 hrs	×	х
Y / AS	ZONE A:	24 hrs	24 hrs	24 hrs	24 hrs	24 hrs	24 hrs	24 hrs	24 hrs	24 hrs	Х
GATEWAY / MCCOMAS	ZONE B:	24 hrs	24 hrs	24 hrs	24 hrs	24 hrs	24 hrs	24 hrs	24 hrs	24 hrs	х
ĞΑ	ZONE C:	24 hrs	24 hrs	24 hrs	24 hrs	24 hrs	24 hrs	24 hrs	24 hrs	24 hrs	Х

DESIGN INTEGRATED GRAPHICS (DIG'S) TO BE SUBMITTED TO A DESIGN REVIEW PANEL



DESIGN INTEGRATED GRAPHICS ILLUMINATION GUIDELINES

CT		DESIGN INTEGRATED	ICONIC	EVENT SPACE	ROOFTOP SIGNAGE (Only one ro	oftop sign allowed per building)	DESIGN INTEGRATED	BUILDING FACADE DESIGN	GATEWAY MARKER WITH	OFF PREMISES	INTERIOR DESIGN INTEGRATED
DISTRICT	DESCRIPTION	GRAPHICS (BUILDING MOUNTED)	LOGO SIGNAGE	DESIGN INTEGRATED GRAPHICS	BUILDING IDENTITY SIGNAGE	LED DESIGN INTEGRATED GRAPHIC	GRAPHICS (FREESTANDING)	INTEGRATED GRAPHICS	DESIGN INTEGRATED GRAPHICS	ADVERTISING	GRAPHICS (BUILDING MOUNTED)
D	Sign Code:		D2	D3	D4	D5	D6	D7	D8	D 9	_D10
œ	ZONE A:	INTERNAL OR EXTERNAL	EXTERNAL ONLY	INTERNAL ONLY	x	x	×	x	Х	Х	INTERNAL OR EXTERNAL
INTERIOR	ZONE B:	x	х	х	×	×	x	х	Х	Х	INTERNAL OR EXTERNAL
Z	ZONE C:	x	х	x	×	x	x	×	х	х	х
ONT	ZONE A:	INTERNAL OR EXTERNAL	EXTERNAL ONLY	INTERNAL ONLY	×	×	x	×	Х	х	х
WATERFRONT	ZONE B:	x	х	x	INTERNAL OR EXTERNAL	x	x	INTERNAL OR EXTERNAL	Х	х	х
WAT	ZONE C:	x	х	x	INTERNAL ONLY	x	x	INTERNAL OR EXTERNAL	Х	х	х
R ARMOUR MPUS	ZONE A:	INTERNAL ONLY	INTERNAL ONLY	INTERNAL ONLY	x	x	INTERNAL ONLY	x	INTERNAL ONLY	INTERNAL OR EXTERNAL	х
R ARM	ZONE B:	INTERNAL ONLY	INTERNAL ONLY	x	INTERNAL	INTERNAL	x	INTERNAL OR EXTERNAL	Х	х	Х
UNDER	ZONE C:	x	INTERNAL ONLY	x	INTERNAL	INTERNAL	x	INTERNAL OR EXTERNAL	Х	Х	Х
X/ AS	ZONE A:	INTERNAL ONLY	INTERNAL ONLY	INTERNAL ONLY	x	Х	INTERNAL ONLY	x	INTERNAL ONLY	INTERNAL OR EXTERNAL	х
GATEWAY / MCCOMAS	ZONE B:	INTERNAL ONLY	INTERNAL ONLY	x	INTERNAL ONLY	INTERNAL ONLY	x	INTERNAL OR EXTERNAL	Х	х	х
GA	ZONE C:	INTERNAL ONLY	INTERNAL ONLY	x	INTERNAL ONLY	INTERNAL ONLY	x	INTERNAL OR EXTERNAL	х	х	x

DESIGN INTEGRATED GRAPHICS (DIG'S) TO BE SUBMITTED TO A DESIGN REVIEW PANEL



WE ARE FROM THIS CITY. OF THIS CITY. WE ARE GOING TO HELP CREATE SOMETHING GREAT IN THIS CITY.

-KEVIN PLANK

Sagamore Development Company 🔶

